

Product information sheet ADON XL 6 S

Item no. 526806

Benefits



- Eye-catching, cubic design
- Raised all-round frame
- Symmetrical construction with tap ledge positioned in the middle
- More room behind the sink thanks to the reduced installation dimension
- High-quality features with drain remote control and InFino drain system – elegantly integrated and extremely easy-care
- Can be installed reversibly

Colours



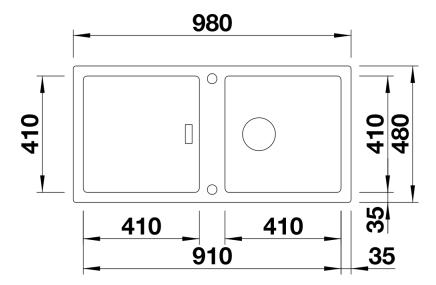
SILGRANIT black

Available colours: black

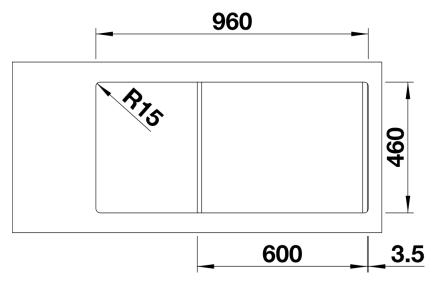
anthracite

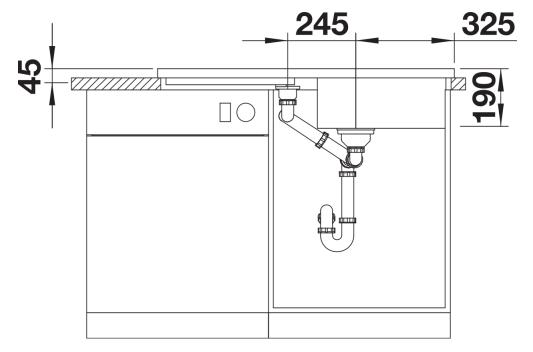
- waste kit
- 3 ½" InFino basket strainer with drain remote control (rotary switch)

Details

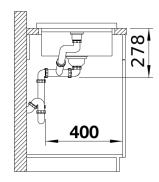


Top view





Front view



Side view