

Product information sheet SUBLINE 430/270-U

Item no. 523151

Benefits



- Our versatile SUBLINE kitchen sink range almost wholly vanishes into the undermount, fitting harmoniously into the worktop: a must for minimalist kitchens
- Straight-lined design: timelessly elegant
- Spacious main and additional smaller bowl for easy food prep
- Elegant InFino strainer for swift water drainage, less splashing and superfast sink drying

Colours



SILGRANIT anthracite

Available colours:

black anthracite rock grey volcano grey white soft white tartufo coffee

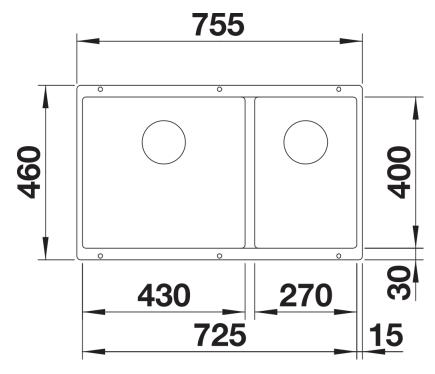
Planning information

- Cut out size: 725 x 400 x R10

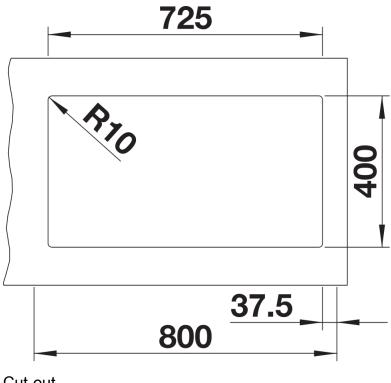
Scope of supply

- Waste fitting with space-saving pipe two 3 ½" InFino basket strainers

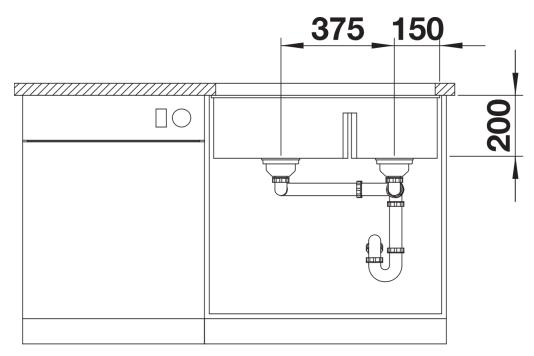
Details



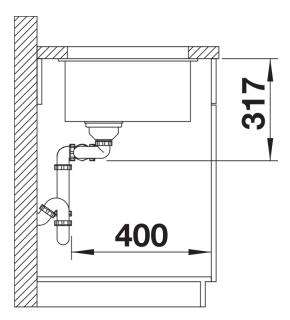
Top view







Front view



Side view