

Product information sheet SUBLINE 430/270-U

Item no. 523158

Benefits



- Our versatile SUBLINE kitchen sink range fits harmoniously into the worktop: great for minimalist kitchens
- Straight-lined design: timelessly elegant
- Spacious main bowl and additional smaller bowl for easy food prep
- Elegant InFino strainer for swift water drainage

Colours



Available colours: black anthracite rock grey volcano grey white soft white tartufo coffee

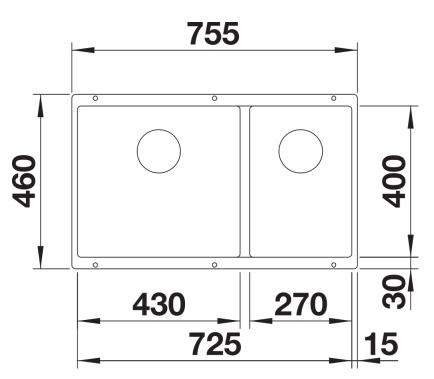
SILGRANIT tartufo

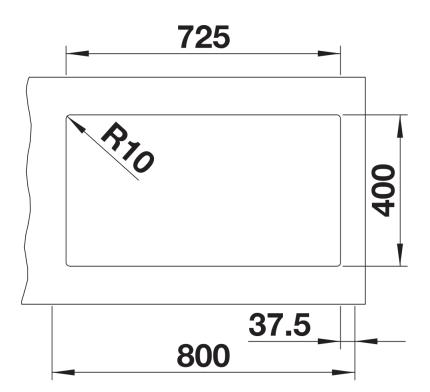
- Cut out size: 725 x 400 x R10

Scope of supply

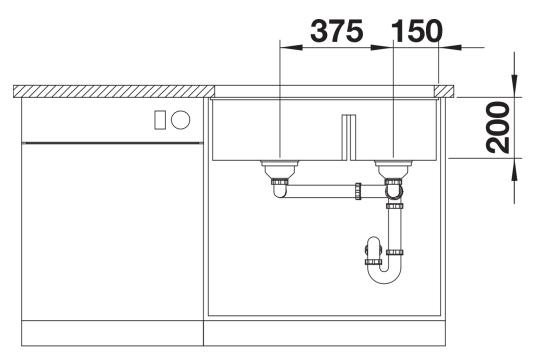
- Waste fitting with space-saving pipe
 two 3 ½" InFino basket strainers

Details









Front view

