

Product information sheet SUBLINE 700-U Level

Item no. 527172

Benefits



- Our versatile SUBLINE kitchen sink range almost wholly vanishes into the undermount, fitting harmoniously into the worktop: a must for minimalist kitchens
- Straight-lined design: timelessly elegant
- Extra large bowl for the mightiest baking trays, pots and pans
- Elegant InFino strainer for swift water drainage, less splashing and superfast sink drying

Colours



SILGRANIT soft white

Available colours:

black anthracite rock grey volcano grey white soft white tartufo coffee

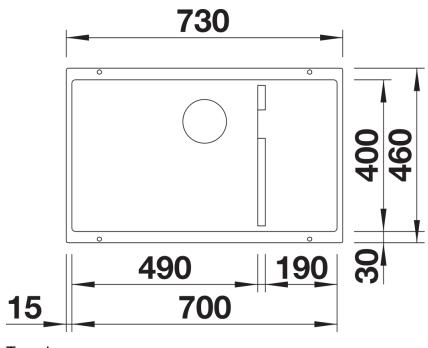
Planning information

- Cut out: 700 x 400 x R10

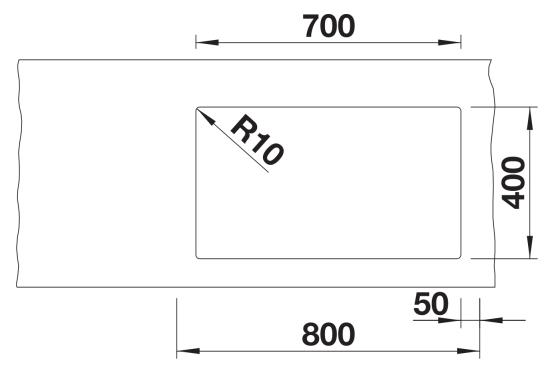
Scope of supply

- Waste fitting with space-saving pipe
- 3 1/2" InFino basket strainer

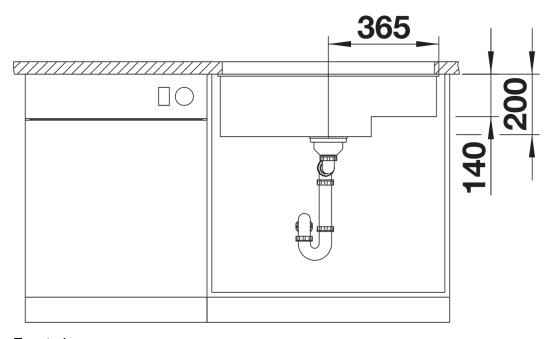
Details



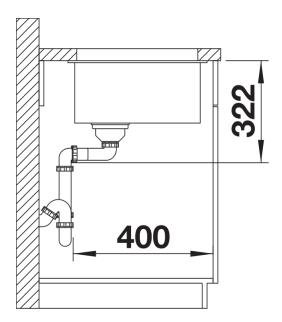
Top view



Cut-out



Front view



Side view