

Product information sheet MIDA-S

Item no. 526653

Benefits



- Gently rounded spout on a slender body
- Black matt surface finish to precisely match the surroundings
- For the easy filling of tall pots and vases
- Especially suitable for compact sinks
- Enlarged working radius thanks to the 360° swivel spout
- Pull-downspray hose for added reach

Colours



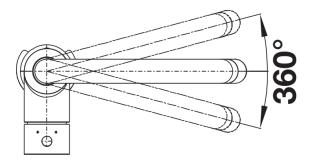
Special colours black matt

Available colours:

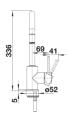
black matt

- 360° swivel spout for greater reach
- Ø 35 mm tap hole required
- With ceramic disk cartridge
- Flexible connector pipes, 350 mm long and 3/8" nut for particularly easy installation
- Nylon-sheathed spray hose
- Patented jet regulator for markedly reduced scaling
- Stabilisation plate to increase the stability of the tap when fitted in stainless steel sinks
- With non-return valve and thus guaranteed against reflux in accordance with EN 1717
- LGA approved
- DVGW approved

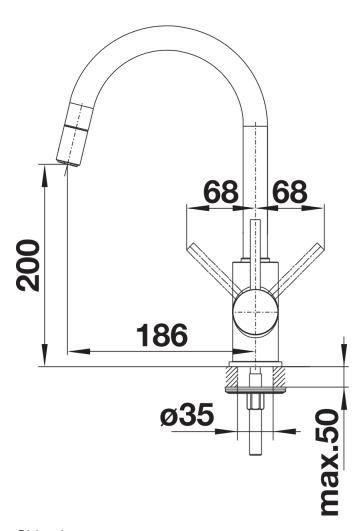
Details

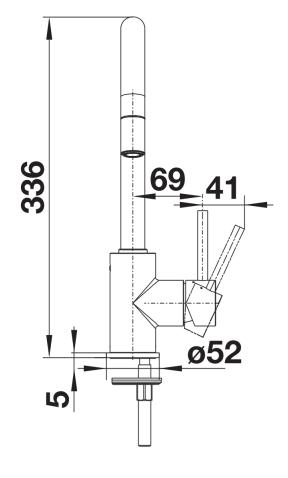


Swivel range



Side view hand gear 2D





Side view