

Product information sheet CLARON 400/400-IF

Item no. 521617

Benefits



- Elegant-pure bowl design without visible base pattern
- Concise 10 mm radius for a more refined design, without doing away with practical benefits
- Optimum utilisation of the bowl capacity thanks to extra-deep bowls and distinctively small radii
- Flush IF flat rim
- InFino drain system elegantly integrated and easy-care
- Double bowl: Self-contained functional surface that is not divided by a granite partition. Only one cut-out required in the worktop

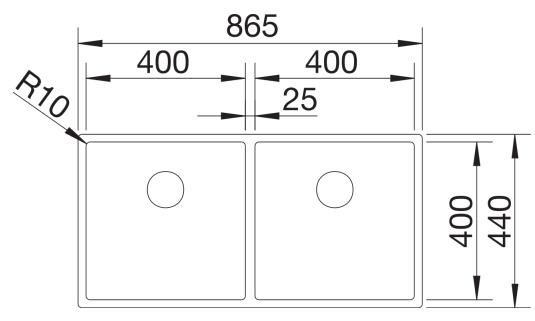
Planning information

- Note: Installing a kitchen mixer tap, drain remote control or soap dispenser in laminate worktops requires a flexible sealing tape.

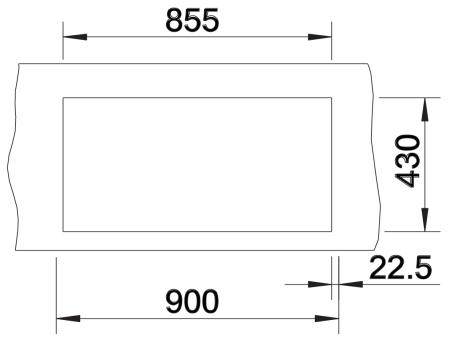
Scope of supply

- waste kit with space saving pipe
- waste connection
- 2 x 3 1/2" InFino basket strainer
- fixing kit

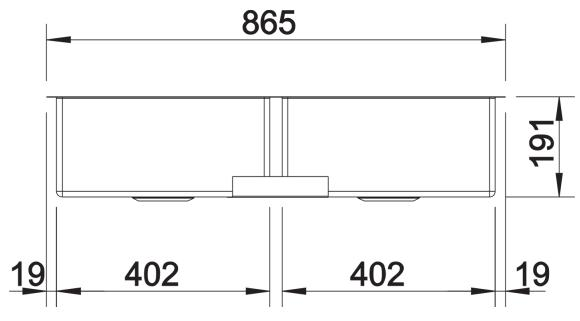
Details



Top view



Cut-out



Front view